CANTON PUBLIC SCHOOLS

Comprehensive Facilities Assessment



6.8.2017 School Committee



Agenda

- Welcome & Overview
- Options Presentation
- Shortlist Presentation
- Visioning Feedback
- Recommended Shortlist
- Next Steps



Process Overview

Facilities Assessments

- Code
- Architectural elements
- Structural assessment
- Systems: mechanical, electrical, plumbing
- Site & Civil assessment
- Safety & Security

Programmatic Analysis

- MSBA Comparative Analysis
- Utilization Analyses
- Principals' Interviews
- Visioning Sessions
- Principals' workshops

Options

- District-wide
- Site-specific short list
- Cost Estimates



Overview

Key Findings

Facilities' Physical Condition

• Well maintained, but aging. All older portions will need renovation/replacement over 25-30 years

Enrollment Projections

Modest growth expected. More classrooms needed across district.

Educational Vision

• Existing facilities misaligned with educational vision. Renovations are necessary to address.

Overview

Objectives to Meet

- Address Physical Conditions
- Align Facilities with Educational Vision
- Eliminate Missing & Inappropriate Spaces
- Alleviate Existing and Future Overcrowding
- Co-locate Pre-Kindergarten Programs w/ Elementary Grades
- Improve District Offices

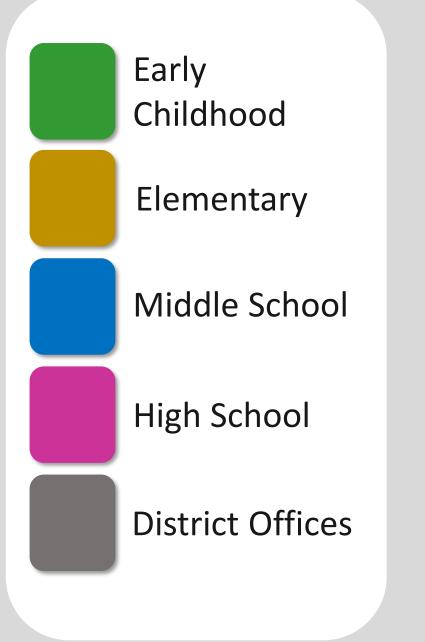
Overview


Solutions Tool Kit

- Alterations to Daily School Schedule
- More Children per Classroom
- Grade Reconfiguration
- Renovations/Additions
- New Construction

Options 25-30 Years

Legends

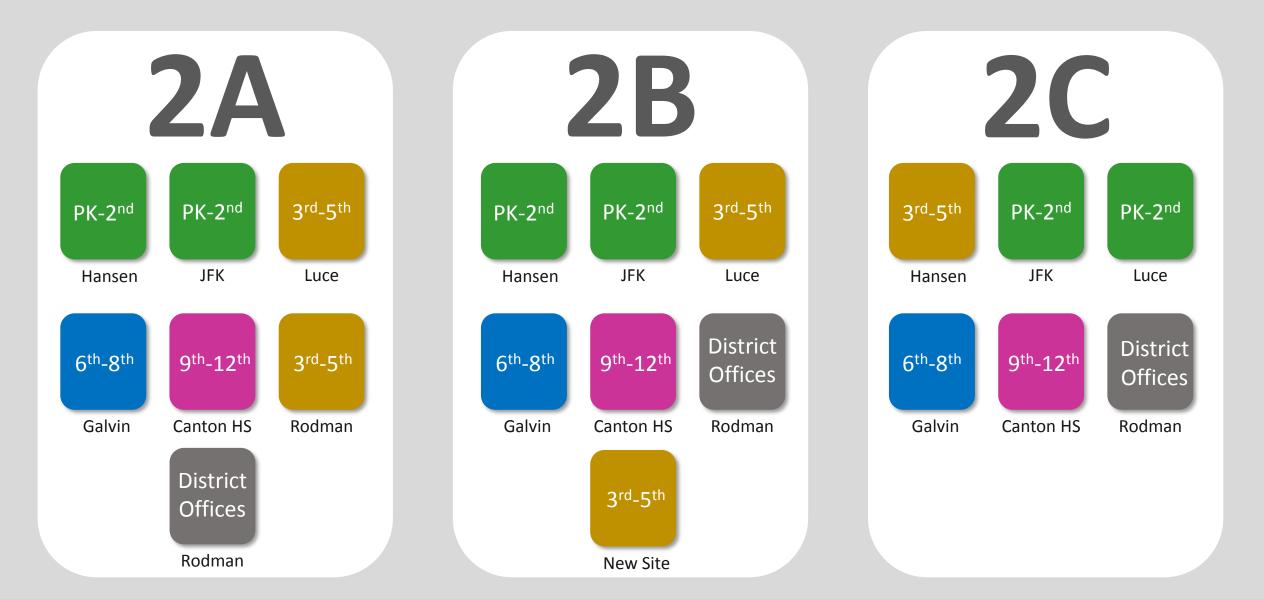




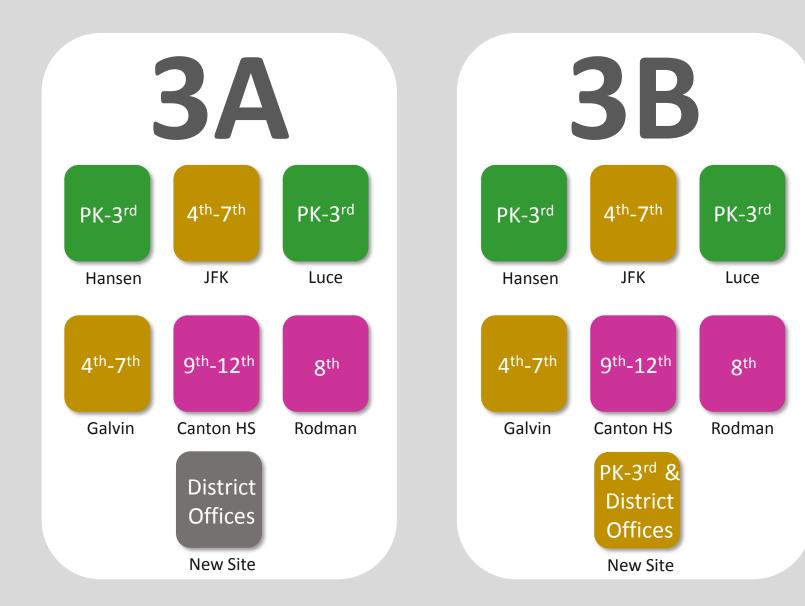
Options – Group 1: PK | K-5 | 6-8 | 9-12



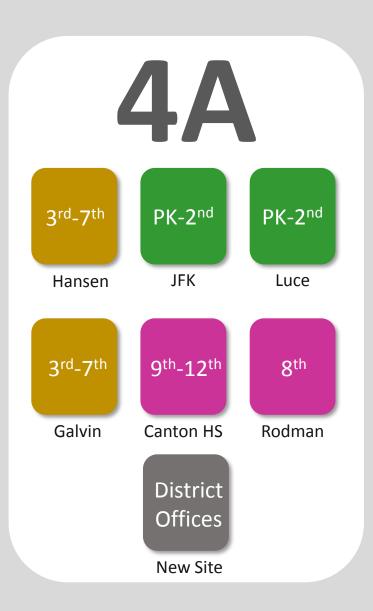
Options – Group 2: PK-2 | 3-5 | 6-8 | 9-12



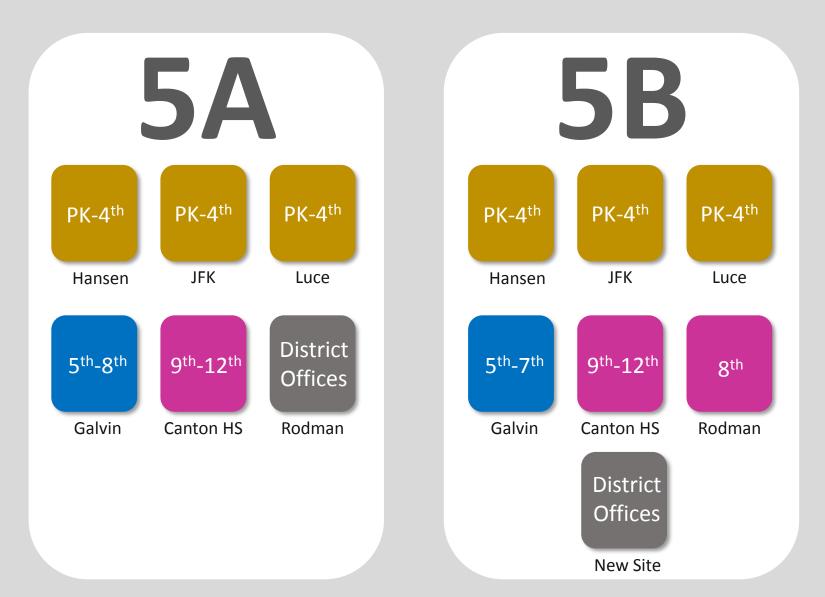
Options - Group 3: PK-3 | 4-7 | 8-12



Options – Group 4: PK-2 | 3-7 | 8-12



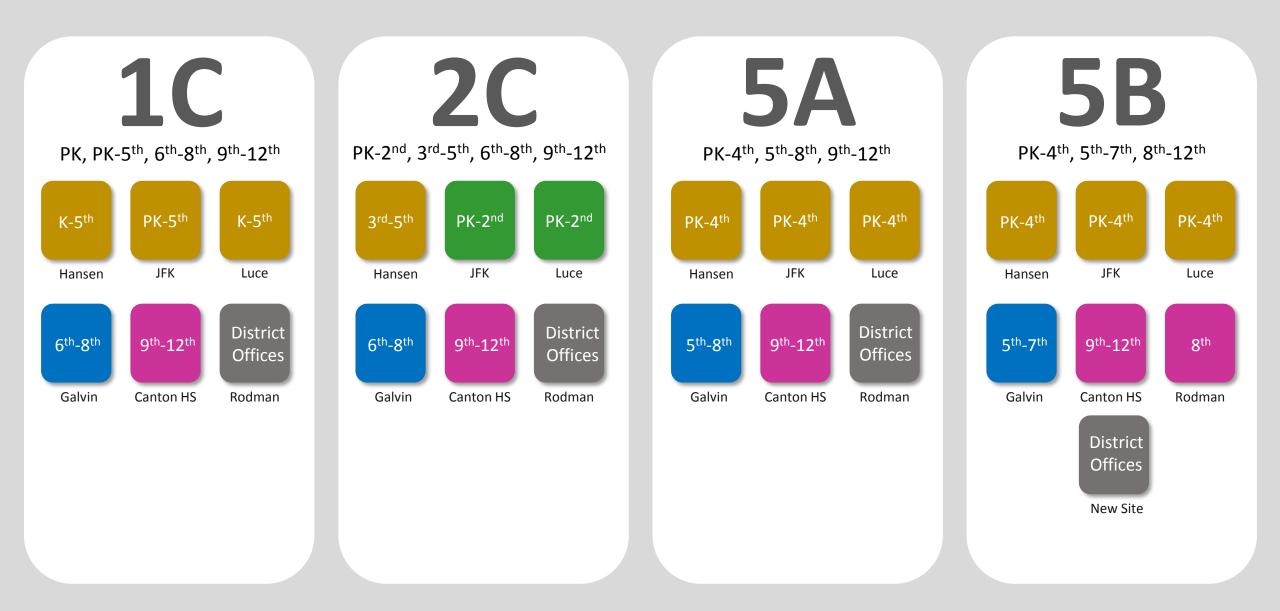
Options – Group 5: PK-4 | 5-8 | 9-12



Options Evaluation

	Option 1: PK/ K-5/ 6-8/9-12			Option 2: PK-2/ 3-5/ 6-8/ 9-12			Option 3: PK-3/ 4-7/ 8-12		Option 4: PK-2/ 3-7/ 8-12	Option 5: PK-4/ 5-8/9-12 PK-4/5-7/9-12	
Criterion	Option 1A: Current districting, additions where required	Option 1B: Concentrated addition at single elementary school		Option 2A: Redistrict: (2) PK- 2; (2) 3-5 Rodman converted to 3-5	Option 2B: Redistrict: (2) PK-2; (2) 3-5 New 3-5	Option 2C: Redistrict:(2) PK- 2; (2) 3-5 Twin 3-5 @ Hansen	Option 3A: Grade Reconfiguration & Redistrict Major Additions at PK-3 Schools	Option 3B: Grade Reconfiguration & Redistrict New PK-7 & District Offices	Option 4A: Redistrict, Reconfigure, Repurpose Rodman as 8th. No major additions	Option 5A: Reconfigure, Major intervention at Galvin as 5-8	Option 5B: Reconfigure & Repurpose, Major Intervention at Rodman to become 8th Grade
Addresses Building Conditions	4	3	4	3	3	3	3	1	1	4	4
Aligns Facilities w Ed. Vision	1	3	5	3	3	3	5	4	2	4	4
Time to Completion	3	3	5	3	5	5	1	2	3	5	3
School Size	3	3	4	4	5	5	1	2	3	4	4
Operational Cost Impact	3	1	5	1	1	5	1	1	1	5	1
Grade Configuration	3	3	3	4	4	4	4	4	4	4	5
Enrollment Parity at Schools of Same Grade Configuration	2	2	3	2	3	5	3	3	4	5	5
Positive Impact to the Most Students	3	3	3	3	3	5	4	2	4	5	5
Totals	22	21	32	23	27	35	22	19	22	36	31

Short-listed Options



Preferred Options Truth Tests, Sequence, & Cost Estimates

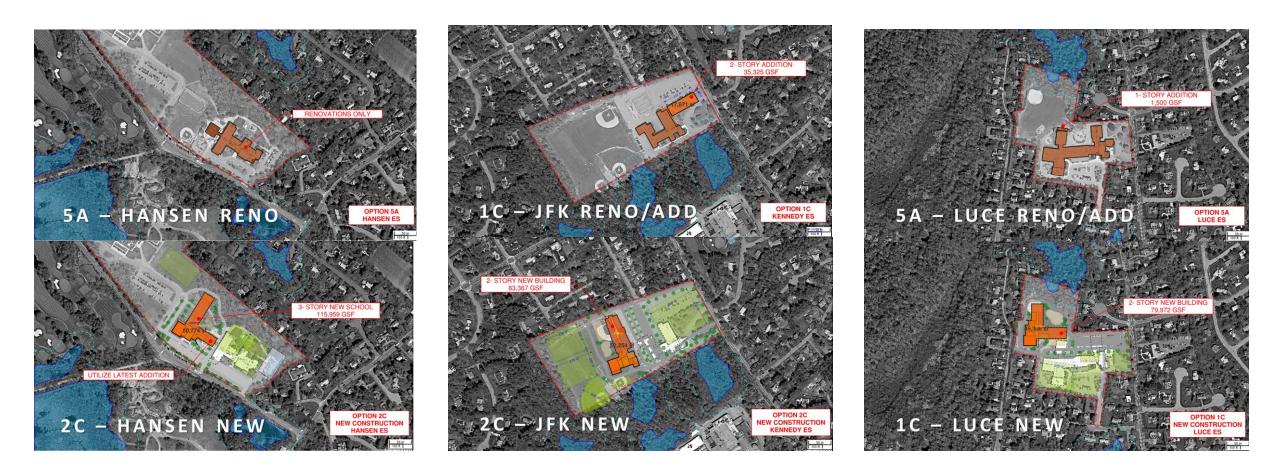
\$50.3 M Capital Improvements - 10 Years, Hansen ES **JFK ES** Luce ES 1968/1996/2000 1964/2011 1954/2000 \$3.5 M \$8.4 M \$5.5 M **Canton HS** Rodman **Galvin MS** 1959/2007 1949/2007 1971/2002

\$17.9 M

\$2.4 M

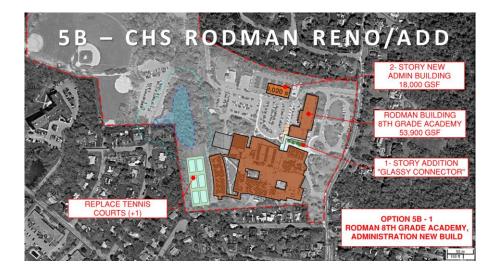
\$12.6 M

Truth Tests | Reno/Additions & New Construction Are Feasible

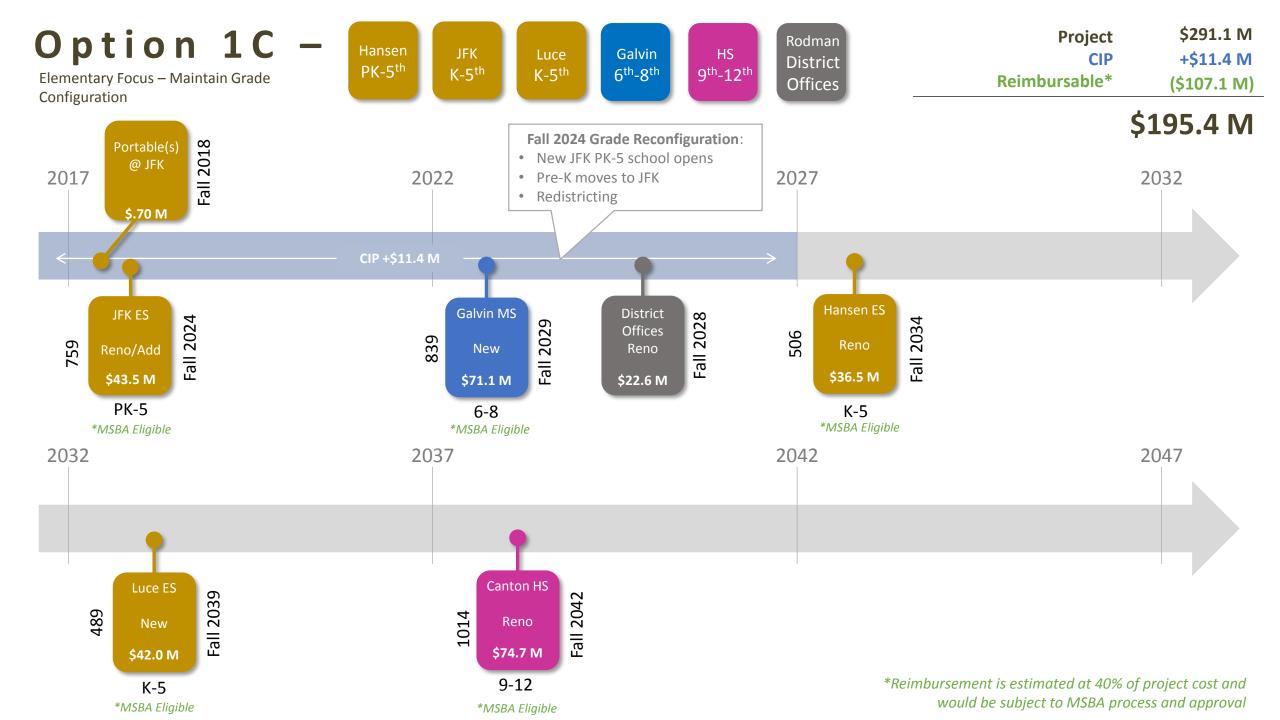


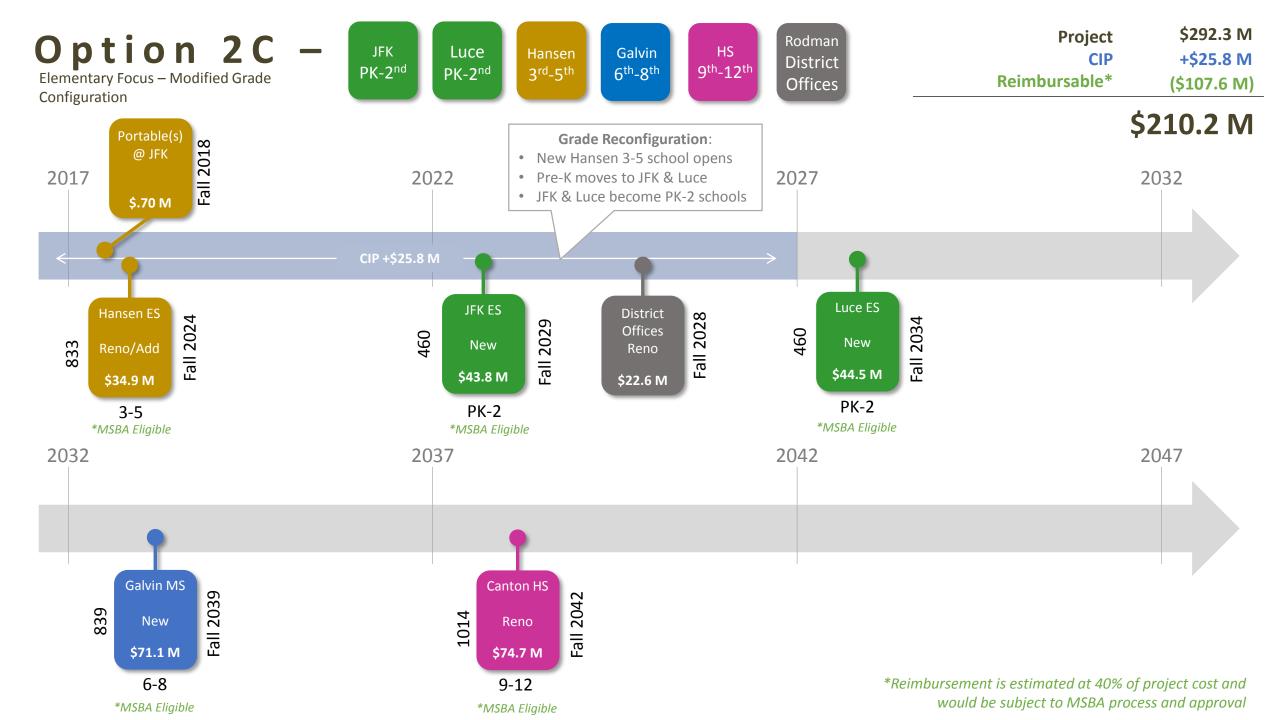
Truth Tests | Reno/Additions & New Construction Are Feasible

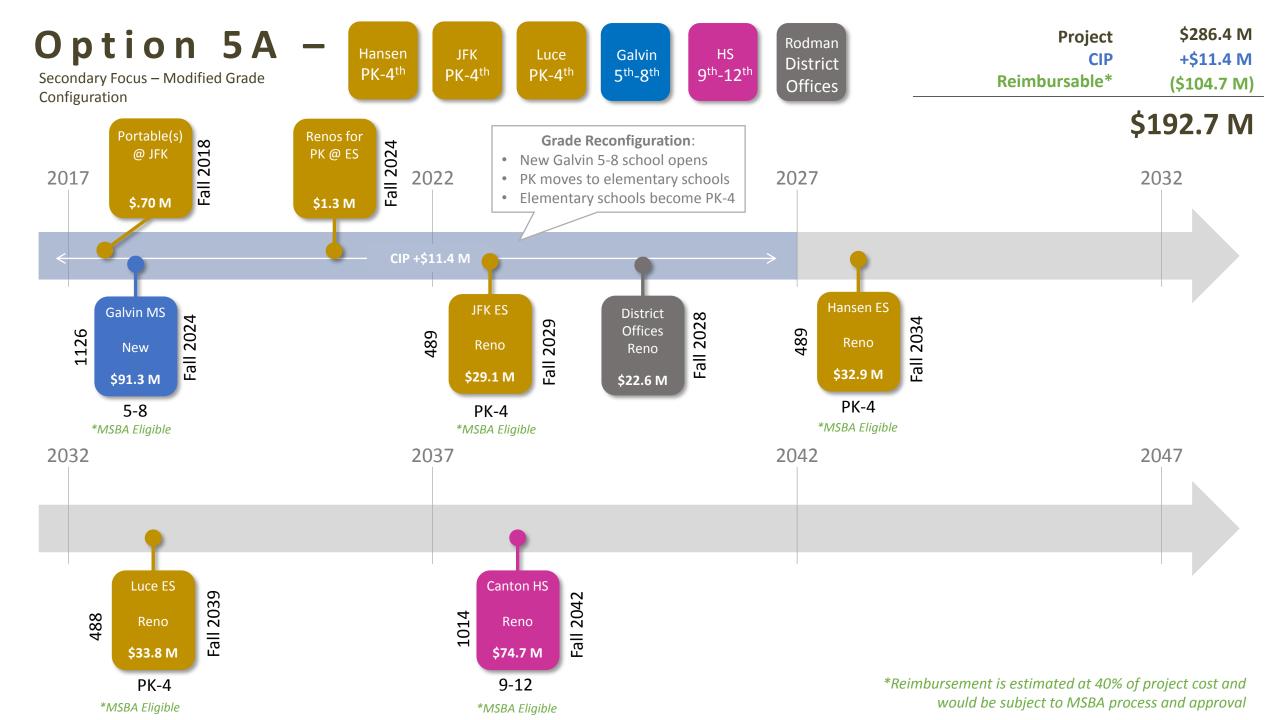


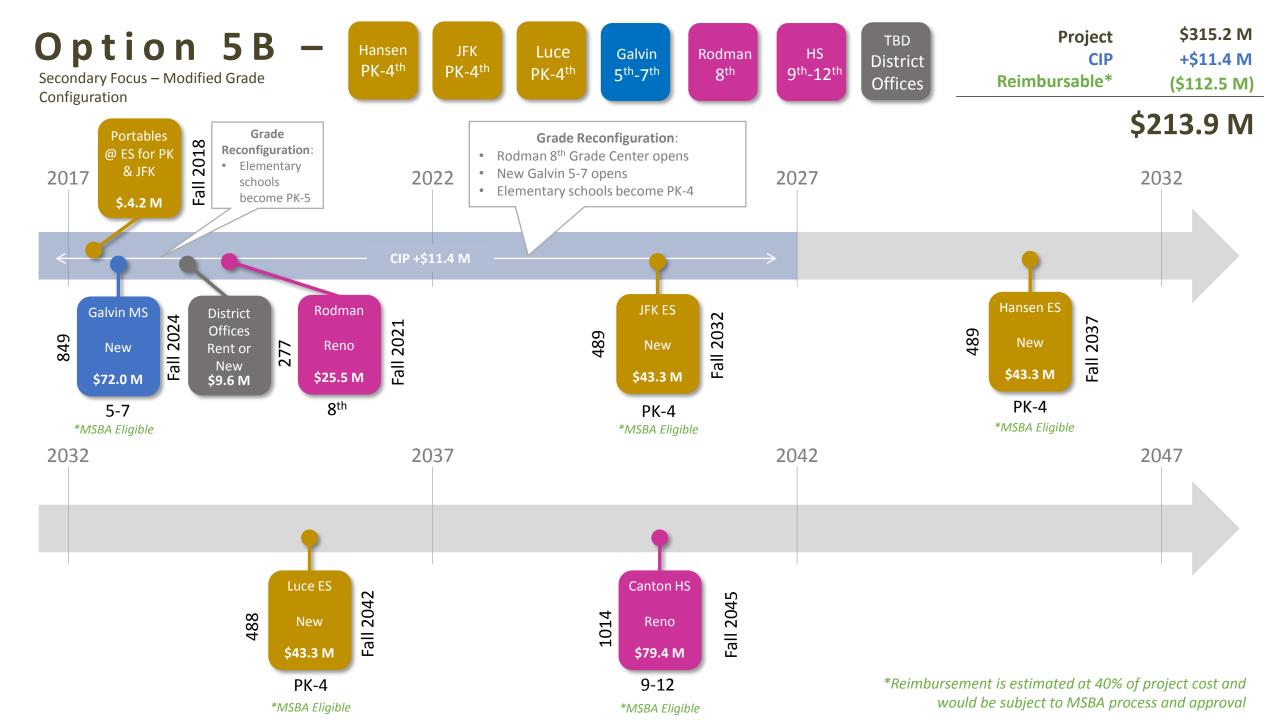












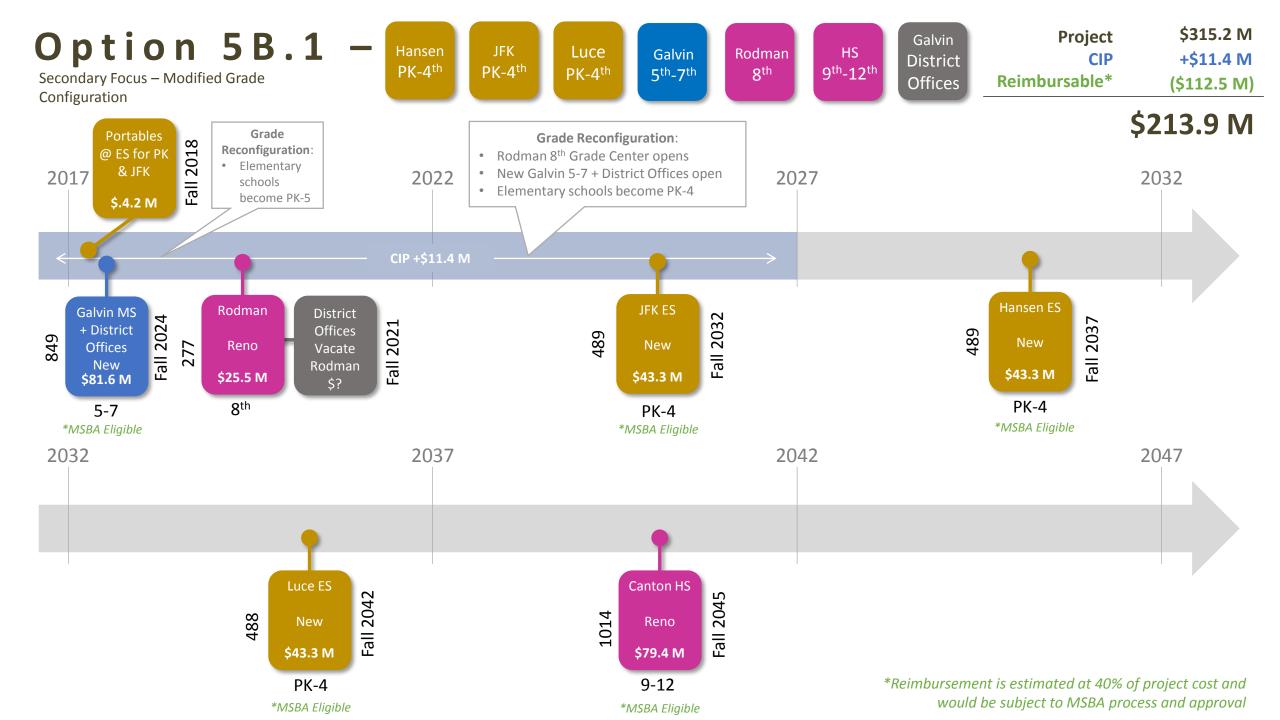
Visioning Feedback

Visioning Feedback

- 5 series options unanimously preferred over 1C & 2C
- District Offices perceived as lower priority
- Broad support for locating PK at the elementary schools
- 8th grade students feel more developmentally aligned with 9th grade students than 7th grade students
- Exciting opportunities exist to improve the educational environment across the district

Visioning Outcomes





Preliminary Working Group Outcomes



Estimated Town Share: \$192.7 M Total Master Plan Cost: \$315.2 M Estimated Town Share: \$213.9 M

Questions

Next Steps

 Jun 15th Public Meeting **Summer 2017 Final Report** • Fall 2017 Final School Committee Presentation

Thank You